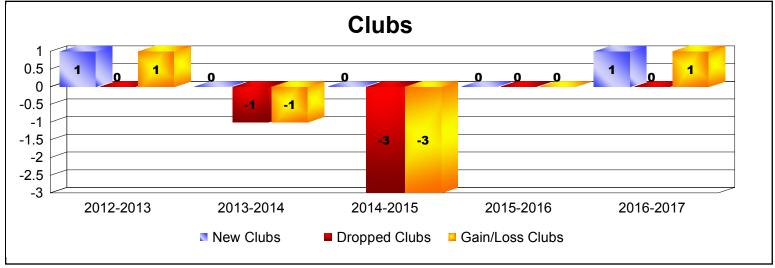
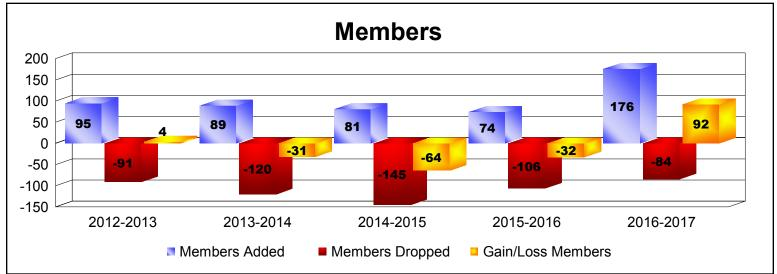
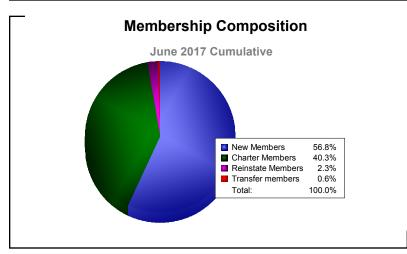
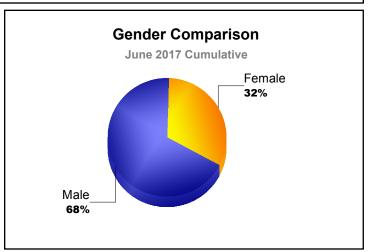
District 11 B1 As of June 2017 Cumulative

Year	New Clubs	Dropped Clubs	Gain/ Loss Clubs	New Members	Charter Members	Reinstate Members	Transfer Members	Total Member Added	Total Members Dropped	Gain/ Loss Members
2012-2013	1	0	1	64	23	1	7	95	-91	4
2013-2014	0	-1	-1	78	1	3	7	89	-120	-31
2014-2015	0	-3	-3	69	3	6	3	81	-145	-64
2015-2016	0	0	0	62	4	2	6	74	-106	-32
2016-2017	1	0	1	100	71	4	1	176	-84	92
Average	0	-1	0	75	20	3	5	103	-109	-6









MBR0065 Page 1 of 1 7/21/2017 12:52:32PM